ভ D হা Ð んめ TG G Gĩ G (13 3 3 < D 뇟 Bridging the gap Sweden and TO T between 193 197 ন্ট ঃ হা Ū Bangla es ত পঠন G मन এ G < হ ধ T -Ð a $\overline{\mathcal{D}}$ す Ð ষ < য স ব ব ঝ 퀵 G র I ମ G 전 ড σ ড G 펑 য ম d' 뉨 < (I) < N G E G ৠ G ভা Rafique & Raihan **TZU** 前 **M** PhD Student, MC2 Chalmers University of Technology D ප Association of Bangladeshi Students 6/3 1G7 ব এও জ 8 9 T 12-(9) (CI ø VII-A

ABS: Introduction to ABS

Objectives:

•To explore and strengthen Bangladeshi Socio-culture in foreign environment.

•To establish Sweden-Bangladesh educational network.

Facts:

•Founded on 3rd October, 2003. 58 •General Member: 31 Counseling Members: 11 •Registration Status:

Registered Members:

Alumni Member: 10 Honorary Members: 6

•Registered in Sweden, Reg. No. 802419-5466

•Registered at Chalfespsiation of Bangladeshi Students



ABS: Bangladeshi Students in Göteborg



| | 2001 | 2002 | 2003 | 2004 | 2005 | 2006 |
|-------------------------------|------|------|------|------|------|------|
| New comer | 3 | 17 | 14 | 16 | 40 | 14 |
| new PhD students | | 1 | 1 | 4 | | 4 |
| Total PhD Students | 5 | 6 | 7 | 11 | 8 | 11 |
| Total Bangladeshi Students | 9 | 24 | 35 | 42 | 57 | 35 |
| ABS member | | | 35 | 42 | 49 | 31 |

Activities

Student Counseling
Cultural Events
Sports Activities
Humantarian Activities
Building base for Educational network
Miscellaneous



ABS: Pohela Baishakh

Celebration of Bengali New year
 Interact with the community to build cultural network





ABS: Newsletter



To promote the **image of Bangladesh**

- Four publications/year since February 2005
- **The ultimate target is to publish an E-journal or E-magazine**
- Available: <u>http://abs.chs.chalmers.se/jml/content/blogcategory/16/29/</u>





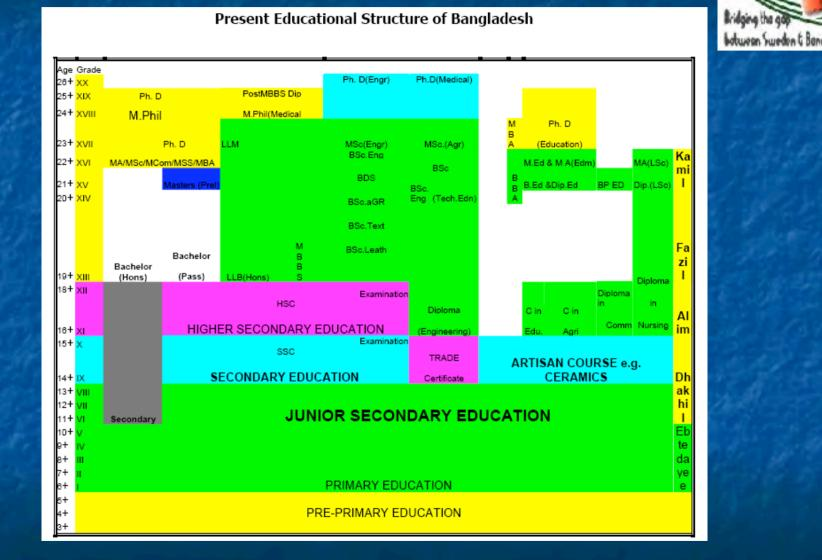








Source: Development of Education, National Report of Bangladesh, September 2004 Ministry of Education Higher Studies in Bangladesh



Higher Studies in Bangladesh



| No Type of institution | | No. of Instn. | No. of Teachers | | | No. of Student | |
|-------------------------------|------------------------------------|---------------|-----------------|-------|--------|----------------|--------|
| No Type of institution | Total | | Fema | ale | Total | Female | |
| 1. | Govt. Degree College | ; | 138 | 2712 | 479 | 115532 | 50762 |
| 2. | Non-Govt. Degree Co | ollege | 931 | 34263 | 6010 | 626013 | 228153 |
| 3. | Govt. Degree Honors | College | 43 | 1598 | 225 | 66831 | 21910 |
| 4. | 4. Non-Govt. Degree Honors College | | 18 | 917 | 202 | 20177 | 8833 |
| 5. Govt. Masters College | | 60 | 3771 | 879 | 241399 | 81147 | |
| 6. | Non-Govt. masters Co | ollege | 25 | 1788 | 513 | 55113 | 21263 |
| 7. | Public University | | 21 | 6101 | 927 | 104736 | 25812 |
| 8. | Private University | | 52 | 4543 | 631 | 44604 | 7795 |
| Total (University Education): | | 73 | 10644 | 1558 | 149340 | 33607 | |

- High Quality Students
 - Good theoratical knowledge
 - Lack of research oriented eductaion

Higher Studies in Bangladesh

Basic Education Data and Indicators in Bangladesh

4. Financial Information on Education



Public expenditure on education, Human Development Report 2005

| Fiscal Year | As % of GDP | As % of total GOB expenditure |
|-------------|-------------|-------------------------------|
| 2002 | 2.4 | 15.5 |

Government Budget on Education, BANBEIS 2004

| Fiscal Year | | Revenue | Development | Total Budget |
|-------------|------------|----------|-------------|--------------|
| 2004-5 | Taka (mil) | 46,088.5 | 30,706.0 | 76,794.5 |
| 2004-5 | \$* (mil) | 725.8 | 483.5 | 1,209.3 |
| | | | | *@ 00 F T/0 |

@ 63.5 T/\$

Allocation of Revenue Budget (2004-5), BANBEIS 2004

| Sub sector | Budget Allocation (Taka, Mil) | Budget Allocation* (\$, Mil) | % |
|---------------------------------|----------------------------------|---------------------------------|--------|
| Primary & Mass Education | 16,210.8 | 255.3 | 35.17 |
| Secondary & Higher Education | 23,099.2 | 363.8 | 50.12 |
| Technical Education | 400.5 | 7.3 | 1.00 |
| University Education | 4,091.2 | 64.4 | 8.88 |
| Other Oubsidiary Cervices (MOE) | 025.1 | 14.0 | 2.01 |
| Administrative (MOE) | 925.1 | 14.6 | 2.01 |
| Administrative (MOPME) | 251.2 | 4.0 | 0.54 |
| Dev. Programme Revenue (MOE) | 125.4 | 2.0 | 0.27 |
| Total | 46,088.5 | 725.8 | 100.00 |

Higher Studies in Bangladesh



6.08 Average Monthly Employment by Major Division Groups

| | | | | (In Number) |
|--|---------|---------|---------|-------------|
| Industrial Group | 1993-94 | 1994-95 | 1995-96 | 1996-97(e) |
| Food, Beverage And Tobacco | 135544 | 133023 | 145281 | 150627 |
| Textile, Wearing Apparel And Leather Industries | 918318 | 972040 | 1284750 | 1528981 |
| Wood And Wood Products Including Furniture | 14102 | 13432 | 14419 | 14606 |
| Paper And Paper Products, Printing And Publishing | 34216 | 35290 | 41115 | 45157 |
| Chemicals And Chemical Petroleum, Coal, Rubber And Plastic Products | 49427 | 51261 | 59691 | 65708 |
| Non-Metallic Mineral Products Except Petroleum And Coal | 26375 | 26562 | 51567 | 76020 |
| Basic Metal Industries | 15235 | 15226 | 17456 | 18730 |
| Manufacture Of Fabricated Metal Products, Machinery And Equipment | 48801 | 47288 | 95904 | 143712 |
| Other Industries And Handicrafts | 7293 | 10226 | 3855 | 3429 |
| Total | 1249311 | 1304348 | 1714038 | 2021022 |

Economic Growth of Bangladesh 5-6%



Student flow to Sweden

Awareness
Promotion
Funding
Role of Swedish Embassy
Accommodation



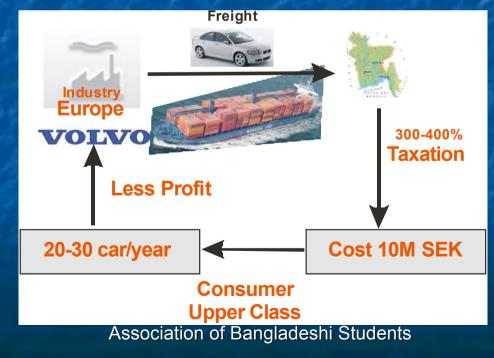
Different perspective...

UCEP: underpriviliged Children Educational program (8th grade) Higher eudctaion Educational Network Swedish University + Bangladeshi University

| Upper class | 0.05 % |
|-----------------------------------|--------|
| Middle and upper- middle class | 5-7% |
| Lower middle class | 10% |
| Lower class | 43% |
| Below Poverty | 40% |

Educational Network

- Bridging the Gap between Sweden and Bangladesh
 - Win win situation
 - Trade between Bangladesh and EU





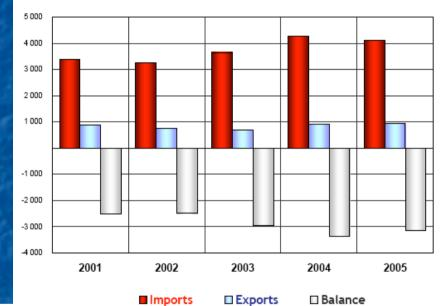
Source: http://trade.ec.europa.eu/doclib/docs/2006/september/tradoc 113349.pdf

Educational Network

Bridging the Gap between Sweden and Bangladesh

- Win win situation
- Trade between Bangladesh and EU





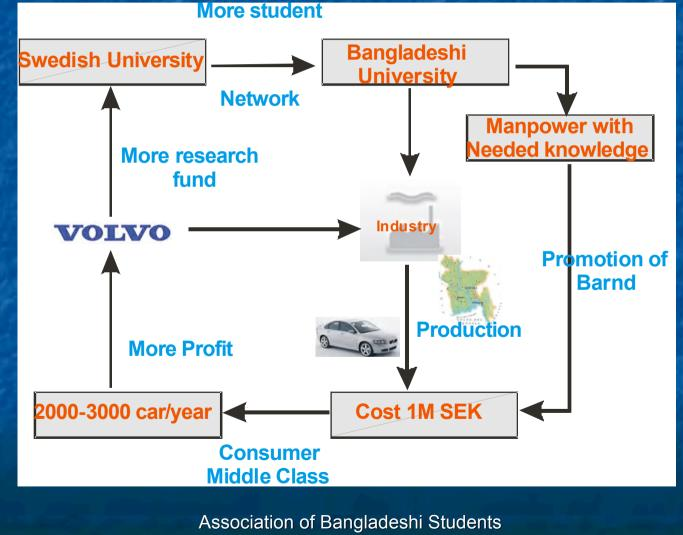
BANGLADESH'S TRADE BALANCE WITH MAIN PARTNERS (2005)The major import partners The major export partners The major trade partners Partners Partners Mio euro Partners Mio euro 10 781 100.0 World 6 813 100.0 World 17 594 100.0 World 46.9 1 568 14.5 1 EU 3 197 1 EU 4 179 23.8 India 1 503 13.9 2 USA 1 610 23.6 2 USA 10.6 China 1 873 087 9.1 Sourationda Dangrauces Students India 1 664 05







Educational Network

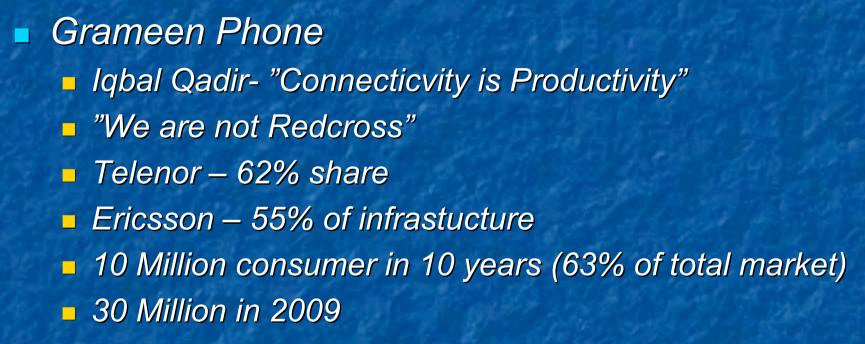


Summary

Studnet from Bangladesh
 Scholarship, TA and RA
 Promotion and assitance
 Eductaional Network
 Collaboration and Assistance
 Sandwitch Program
 Web based

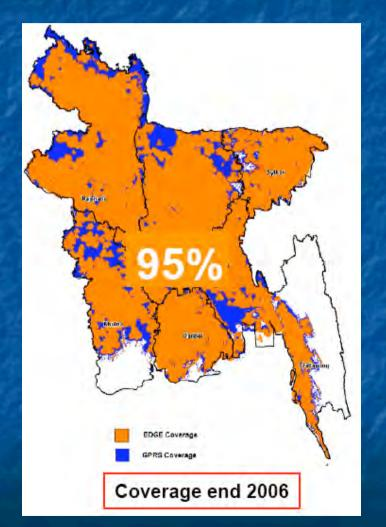


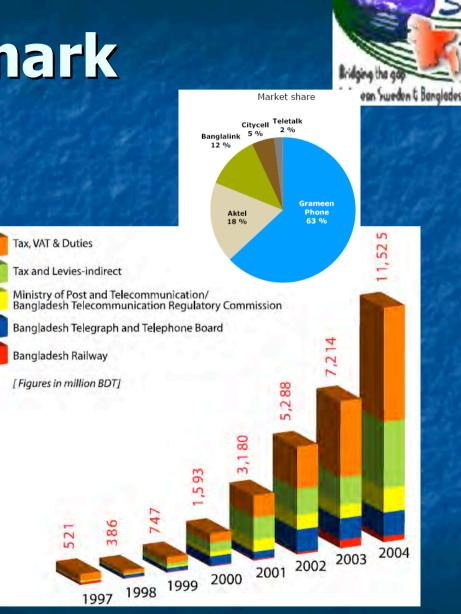
Conclusion remark





Conclusion remark





Conclusion remark



Microsoft

- Chris Atkinson, President South East Asia, Microsoft
 - University linkage
 - Course update and resource
 - Human resource development
- ABS's wishes
 - Study of Bangladeshi market's potential
 - **30** Million
 - Manpower having Swedish educational background
 - Promotion of Brand





Thank You

Association of Bangladeshi Students Chalmers kårhus Teknologgården 2 SE-412 58 Göteborg http://www.chs.chalmers.se/~abs/ email: abs@chs.chalmers.se